

# Series 142P8 Ultra Low Vacuum/Pressure Switch

Ultra low pressure and vacuum to pressure crossover switch. Unique construction using efficient Nega-Rate® Belleville disc spring for stable set points and high proof pressure. Explosion proof enclosure and wide range of wetted materials makes this switch especially well suited for hazardous or corrosive atmospheres.

Adjustable Range Number	Adjustable Set Point Range		Deadband *	Maximum Recommended	Proof
	Increasing	Decreasing	(approximate)	System Pressure	Pressure
0	1" to 10" H <sub>2</sub> O	0.25" to 9.25" H <sub>2</sub> O	.75" H <sub>2</sub> O (1.13" MAX)	30" H <sub>2</sub> O Vacuum to 30" H <sub>2</sub> O Pressure	30" H <sub>2</sub> O Vacuum to +5 psig
1	2" to 40" H <sub>2</sub> O	1" to 39" H <sub>2</sub> O	1" H <sub>2</sub> O (1.5" MAX)	30" H <sub>2</sub> O Vacuum to +5 psig	30" H <sub>2</sub> O Vacuum to +15 psig
2	1.5" to 40" H <sub>2</sub> O Vacuum 1.5" to 40" H <sub>2</sub> O Pressure (1.5" vacuum to 1.5" H <sub>2</sub> O pressure**)	1" to 39" H <sub>2</sub> O Vacuum 1" to 39" H <sub>2</sub> O Pressure (1" vacuum to 1" H <sub>2</sub> O pressure**)	1" H <sub>2</sub> O (1.5" MAX)	Full Vacuum to +15 psig	Full Vacuum to 100 psig

<sup>\*</sup>Deadband 50% wider with "CC" (DPDT)

### Standard Specifications

Snap action electrical switch listed by Underwriters' Laboratories, Inc., Factory Mutual and CSA International

### **Electrical Connection**

2 NPT male conduit connection with PVC insulated 18 AWG, 18" long leads

# **Pressure Connection**

### Temperature Range\*

Ambient: -40°F to +180°F (-40°C to +82°C)

-50°F to +250°F Media: (-46°C to +121°C)

\*Temperature limits change with O-Ring selection. See Electrical Assembly specification sheet for Temperature Class Ratings

### Adjustment

Concealed wrench flat adjustment with range scale

### **Shipping Weight**

Approximately 3.5 pounds



## Ordering Sequence — Select desired option for each category

### OPTIONS

### Adjustable Range

.25" H<sub>2</sub>O (.62 mbar) dec. to 10" (24.9 mbar) H<sub>2</sub>O inc. 1" H<sub>2</sub>O (2.49 mbar) dec. to 40" (99.6 mbar) H<sub>2</sub>O inc.

40" H<sub>2</sub>O (99.6 mbar) inc. vac. to 40" (99.6 mbar) H<sub>2</sub>O inc. pressure

### **Electrical Form**

11 amp, 1/4 hp at 125 or 250 VAC; 5 amp resistive, 3 amp inductive at 28 VDC;

.5 amp resistive at 125 VDC

11 amp, 1/4 hp at 125 or 250 VAC; 5 amp resistive, 3 amp inductive at 28 VDC; .5 amp resistive at 125 VDC

Explosion proof, hermetically-sealed electrical assembly, EX d IIC. Part Numbers 057-0770 & 057-0772 (Form C) and 057-0771 & 057-0773 (Form CC).

Agency listings include **Underwriters Laboratories, Inc., CSA International, Factory Mutual**, and **Inmetro**. Division 1 and 2, Class I, Groups A, B, C, and D; Class II, Groups E, F, and G. NEMA 4X, 7, and 9; IP66. Leads are factory sealed and Pressure Switches are Dual Seal Certified.

### Miscellaneous

Epoxy paint exterior — extra protection for severe environments

SIL approval and marking, per IEC61508 (includes FMEA report)

3/4 NPT conduit box with terminal strip (Groups C & D only, not available with N option)

Gold electrical contacts for extremely low current applications

ATEX and IECEx with CE Mark

72" Electrical free leads

M20 x 1.5 Electrical Conduit Adapter

### Port Material

316 Stainless Steel

Hastelloy C

### Diaphragm

Polyimide

316 Stainless Steel

Tantalum

Hastelloy C

# **O-Rings**

Kalrez

Viton

**EPR** Buna-N

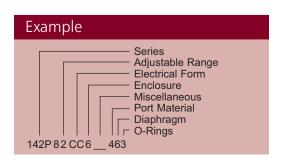
### Special (Consult representative or factory)

Non-catalog adjustable range and/or set point, deadband and proof pressure

Media temperature capabilities from -65°F to +400°F

# Ordering Procedure

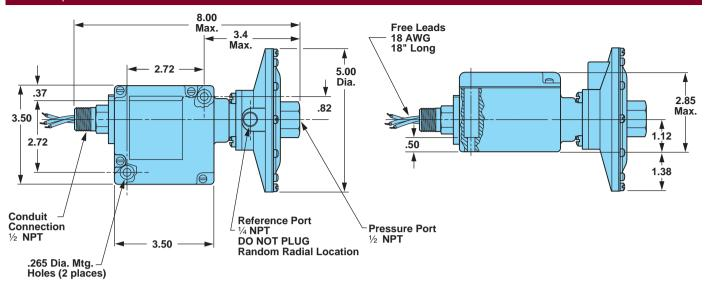
- When factory presetting is desired, stipulate set point, increasing or decreasing
- Insert available option number or letter designation as required



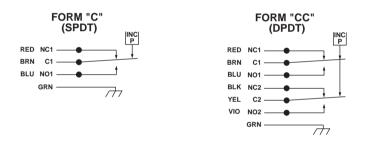
<sup>\*\*</sup>Deadband may be wider than set point.

Field Adjustable 40" H<sub>2</sub>O vac. to 40" H<sub>2</sub>O

# **Envelope Dimensions**



# **Electrical Form**



# Basic Principles of Design

